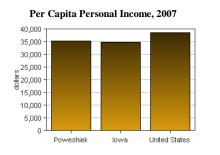


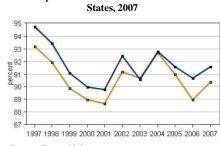
## Poweshiek, Iowa

Poweshiek is one of 99 counties in Iowa. It is not part of a Metropolitan Area. Its 2007 population of 18,713 ranked 37th in the state.

## PER CAPITA PERSONAL INCOME

In 2007 Poweshiek had a per capita personal income (PCPI) of \$35,361. This PCPI ranked 16th in the state and was 101 percent of the state average, \$34,916, and 92 percent of the national average, \$38,615. The 2007 PCPI reflected an increase of 6.0 percent from 2006. The 2006-2007 state change was 6.6 percent and the national change was 4.9 percent. In 1997 the PCPI of Poweshiek was \$23,979 and ranked 20th in the state. The 1997-2007 average annual growth rate of PCPI was 4.0 percent. The average annual growth rate for the state was 4.0 percent and for the nation was 4.3 percent.





Per Capita Income as a Percent of the United

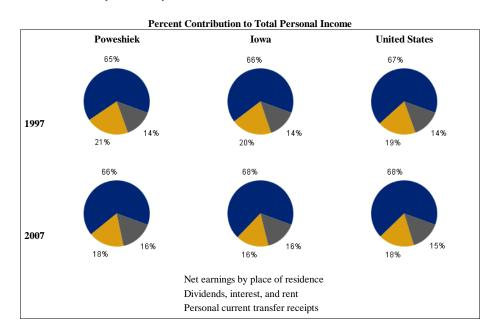


## TOTAL PERSONAL INCOME

2006-07 percent change 1997-2007 AAGR				
Poweshiek	6.2 %	3.8 %	In 2007 Poweshiek had a total personal income (TPI) of \$661,703*. This TPI ranked 31st in the state and account for 0.6 percent of the state total. In 1997 the TPI of Poweshiek was \$455,337* and ranked 31st in the state.	
Iowa	7.2 %	4.3 %		
U.S.	6.0 %	5.4 %	* <i>Note:</i> Total personal income estimates are in thousands of dollars, not adjusted for inflation.	
AAGR: average annual growth rate				

## COMPONENTS OF TOTAL PERSONAL INCOME

Total personal income includes net earnings by place of residence; dividends, interest, and rent; and personal current transfer receipts received by the residents of Poweshiek.



2006-2007 percent change						
	Poweshiek Iowa U.S.					
Net earnings	5.1 % 7.3 % 5.0 %					
Dividends, interest, and rent	10.4 % 9.5 % 9.2 %					
Personal current transfer receipts	6.4 % 4.8 % 6.9 %					
1997-2007 average annu	al growth rate					
-	Downahish Iswa U.C.					

	Poweshiek Iowa U.S	•
Net earnings	4.0 % 4.7 % 5.4 %	6
Dividends, interest, and rent	1.9 % 2.0 % 4.5 %	6
Personal current transfer receipts	5.4 % 5.5 % 6.1 %	6