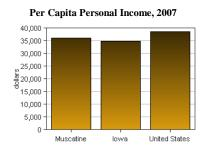


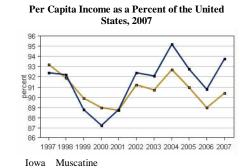
Muscatine, Iowa

Muscatine is one of 99 counties in Iowa. It is part of the Muscatine, IA Micropolitan SA. Its 2007 population of 42,335 ranked 14th in the state.

PER CAPITA PERSONAL INCOME

In 2007 Muscatine had a per capita personal income (PCPI) of \$36,207. This PCPI ranked 10th in the state and was 104 percent of the state average, \$34,916, and 94 percent of the national average, \$38,615. The 2007 PCPI reflected an increase of 8.4 percent from 2006. The 2006-2007 state change was 6.6 percent and the national change was 4.9 percent. In 1997 the PCPI of Muscatine was \$23,405 and ranked 28th in the state. The 1997-2007 average annual growth rate of PCPI was 4.5 percent. The average annual growth rate for the state was 4.0 percent and for the nation was 4.3 percent.



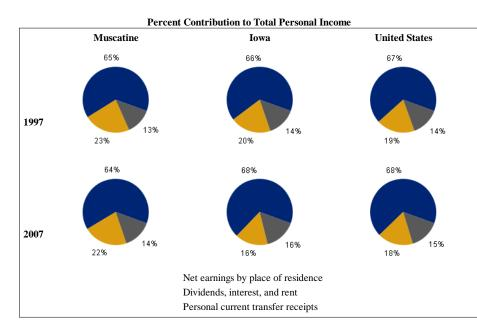


TOTAL PERSONAL INCOME

	2	2006-07 percent change 1997-2007	AAGR	In 2007 Muscatine had a total personal income (TPI) of \$1,532,842*. This TPI ranked 13th in the state and
	Muscatine	8.8 %	4.7 %	accounted for 1.5 percent of the state total. In 1997 the TPI of Muscatine was \$966,152* and ranked 14th in the
	Iowa	7.2 %	4.3 %	state.
	U.S.	6.0 %	5.4 %	*
AAGR: average annual growth rate				* <i>Note:</i> Total personal income estimates are in thousands of dollars, not adjusted for inflation.

COMPONENTS OF TOTAL PERSONAL INCOME

Total personal income includes net earnings by place of residence; dividends, interest, and rent; and personal current transfer receipts received by the residents of Muscatine.



2006-2007 percent change						
	Muscatine Iowa U.S.					
Net earnings	7.7 % 7.3 % 5.0 %					
Dividends, interest, and rent	14.4 % 9.5 % 9.2 %					
Personal current transfer receipts	5.9 % 4.8 % 6.9 %					
	5.5 /0 1.6 /0 0.5 /					
1997-2007 average annual growth rate						

8	0	
	Muscatine Iow	a U.S.
Net earnings	4.7 % 4.7	% 5.4 %
Dividends, interest, and rent	4.2 % 2.0	% 4.5 %
Personal current transfer receipts	5.8 % 5.5	% 6.1 %