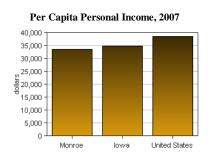


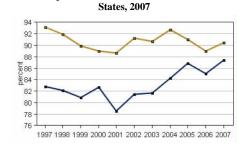
## Monroe, Iowa

Monroe is one of 99 counties in Iowa. It is not part of a Metropolitan Area. Its 2007 population of 7,583 ranked 91st in the state.

## PER CAPITA PERSONAL INCOME

In 2007 Monroe had a per capita personal income (PCPI) of \$33,733. This PCPI ranked 38th in the state and was 97 percent of the state average, \$34,916, and 87 percent of the national average, \$38,615. The 2007 PCPI reflected an increase of 7.8 percent from 2006. The 2006-2007 state change was 6.6 percent and the national change was 4.9 percent. In 1997 the PCPI of Monroe was \$20,973 and ranked 83rd in the state. The 1997-2007 average annual growth rate of PCPI was 4.9 percent. The average annual growth rate for the state was 4.0 percent and for the nation was 4.3 percent.





Per Capita Income as a Percent of the United

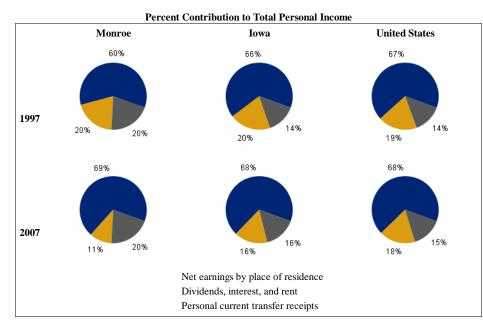


## TOTAL PERSONAL INCOME

2006-07 percent o	change 1	997-2007 AAGR	
Monroe	6.9 %	4.1 %	In 2007 Monroe had a total personal income (TPI) of \$255,798*. This TPI ranked 84th in the state and accounted for 0.2 percent of the state total. In 1997 the TPI of Monroe was \$170,549* and ranked 89th in the state.
Iowa	7.2 %	4.3 %	0.2 percent of the state total. In 1997 the 1P1 of Monroe was \$170,549* and ranked 89th in the state.
U.S.	6.0 %	5.4 %	* <i>Note:</i> Total personal income estimates are in thousands of dollars, not adjusted for inflation.
AAGR: average annual growth rate			······································

## COMPONENTS OF TOTAL PERSONAL INCOME

Total personal income includes net earnings by place of residence; dividends, interest, and rent; and personal current transfer receipts received by the residents of Monroe.



2006-2007 percent change				
	Monroe Iowa U.S.			
Net earnings	8.4 % 7.3 % 5.0 %			
Dividends, interest, and rent	3.8 % 9.5 % 9.2 %			
Personal current transfer receipts	3.7 % 4.8 % 6.9 %			

1997-2007 average annual growth rate				
	Monroe Iowa U.S.			
Net earnings	5.6 % 4.7 % 5.4 %			
Dividends, interest, and rent	- 2.1 % 2.0 % 4.5 %			
Personal current transfer receipts	4.2 % 5.5 % 6.1 %			