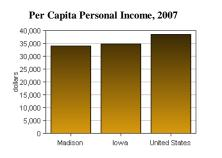


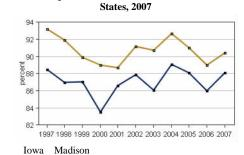
## Madison, Iowa

Madison is one of 99 counties in Iowa. It is part of the Des Moines-West Des Moines, IA (MSA). Its 2007 population of 15,377 ranked 53rd in the state.

## PER CAPITA PERSONAL INCOME

In 2007 Madison had a per capita personal income (PCPI) of \$34,027. This PCPI ranked 35th in the state and was 97 percent of the state average, \$34,916, and 88 percent of the national average, \$38,615. The 2007 PCPI reflected an increase of 7.6 percent from 2006. The 2006-2007 state change was 6.6 percent and the national change was 4.9 percent. In 1997 the PCPI of Madison was \$22,416 and ranked 53rd in the state. The 1997-2007 average annual growth rate of PCPI was 4.3 percent. The average annual growth rate for the state was 4.0 percent and for the nation was 4.3 percent.





Per Capita Income as a Percent of the United

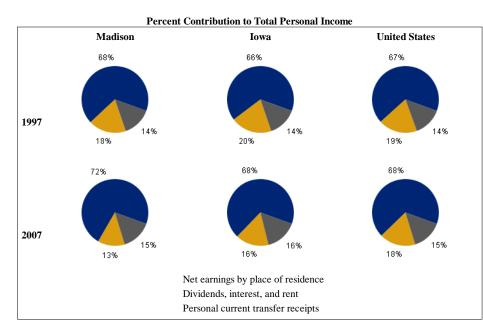
## TOTAL PERSONAL INCOME

	2006-07 percent change 1997-2007	AAGR	
Madison	8.9 %	5.6 %	In 2007 Madison had a total personal income (TPI) of \$523,240*. This TPI ranked 49th in the for 0.5 percent of the state total. In 1997 the TPI of Madison was \$304,523* and ranked 60th
Iowa	7.2 %	4.3 %	
U.S.	6.0 %	5.4 %	* <i>Note:</i> Total personal income estimates are in thousands of dollars, not adjusted for inflation.
AAGR: a	verage annual growth rate		

2007 Madison had a total personal income (TPI) of \$523,240\*. This TPI ranked 49th in the state and accounted 0.5 percent of the state total. In 1997 the TPI of Madison was \$304,523\* and ranked 60th in the state.

## COMPONENTS OF TOTAL PERSONAL INCOME

Total personal income includes net earnings by place of residence; dividends, interest, and rent; and personal current transfer receipts received by the residents of Madison.



2006-2007 percent change				
	Madison Iowa U.S.			
Net earnings	9.6 % 7.3 % 5.0 %			
Dividends, interest, and rent	8.6 % 9.5 % 9.2 %			
Personal current transfer receipts	5.7 % 4.8 % 6.9 %			

1997-2007 average annual growth rate				
	Madison Iowa U.S.			
Net earnings	6.3 % 4.7 % 5.4 %			
Dividends, interest, and rent	2.2 % 2.0 % 4.5 %			
Personal current transfer receipts	5.9 % 5.5 % 6.1 %			