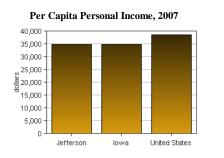


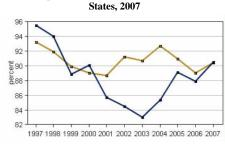
Jefferson, Iowa

Jefferson is one of 99 counties in Iowa. It is not part of a Metropolitan Area. Its 2007 population of 15,551 ranked 51st in the state.

PER CAPITA PERSONAL INCOME

In 2007 Jefferson had a per capita personal income (PCPI) of \$34,928. This PCPI ranked 20th in the state and was 100 percent of the state average, \$34,916, and 90 percent of the national average, \$38,615. The 2007 PCPI reflected an increase of 8.0 percent from 2006. The 2006-2007 state change was 6.6 percent and the national change was 4.9 percent. In 1997 the PCPI of Jefferson was \$24,195 and ranked 15th in the state. The 1997-2007 average annual growth rate of PCPI was 3.7 percent. The average annual growth rate for the state was 4.0 percent and for the nation was 4.3 percent.





Per Capita Income as a Percent of the United

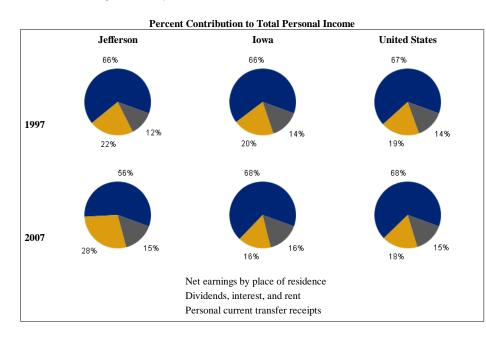


TOTAL PERSONAL INCOME

2006-07	percent change 1997-200	7 AAGR		
Jefferson	8.3 %	3.0 %	In 2007 Jefferson had a total personal income (TPI) of \$543,163*. This TPI ranked 47th in the state and accounted for 0.5 percent of the state total. In 1997 the TPI of Jefferson was \$402,322* and ranked 45th in the state.	
Iowa	7.2 %	4.3 %	for 0.5 percent of the state total. In 1997 the TPI of Jefferson was \$402,322* and ranked 45th in the state.	
U.S.	6.0 %	5.4 %	* <i>Note:</i> Total personal income estimates are in thousands of dollars, not adjusted for inflation.	
AAGR: average annual growth rate			· · · · · · · · · · · · · · · · · · ·	

COMPONENTS OF TOTAL PERSONAL INCOME

Total personal income includes net earnings by place of residence; dividends, interest, and rent; and personal current transfer receipts received by the residents of Jefferson.



2006-2007 percent change					
	Jefferson 1	Iowa	U.S.		
Net earnings	7.2 % 7	7.3 %	5.0 %		
Dividends, interest, and rent	13.0 % 9	9.5 %	9.2 %		
Personal current transfer receipts	4.4 % 4	4.8 %	6.9 %		

1997-2007 average annual growth rate					
	Jefferson Iowa U.S.				
Net earnings	1.4 % 4.7 % 5.4 %				
Dividends, interest, and rent	5.9 % 2.0 % 4.5 %				
Personal current transfer receipts	5.5 % 5.5 % 6.1 %				