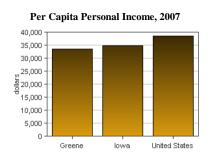


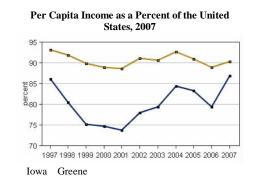
## Greene, Iowa

Greene is one of 99 counties in Iowa. It is not part of a Metropolitan Area. Its 2007 population of 9,479 ranked 80th in the state.

## PER CAPITA PERSONAL INCOME

In 2007 Greene had a per capita personal income (PCPI) of \$33,586. This PCPI ranked 39th in the state and was 96 percent of the state average, \$34,916, and 87 percent of the national average, \$38,615. The 2007 PCPI reflected an increase of 15.0 percent from 2006. The 2006-2007 state change was 6.6 percent and the national change was 4.9 percent. In 1997 the PCPI of Greene was \$21,806 and ranked 61st in the state. The 1997-2007 average annual growth rate of PCPI was 4.4 percent. The average annual growth rate for the state was 4.0 percent and for the nation was 4.3 percent.



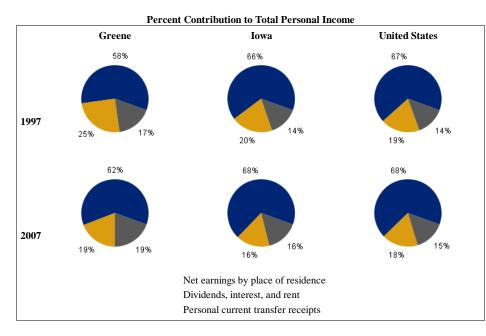


## TOTAL PERSONAL INCOME

	2006-07 percent change 1997-20	07 AAGR		
Green	e 13.9 %	3.4 %	In 2007 Greene had a total personal income (TPI) of \$318,363*. This TPI ranked 78th in the state and accounted for 0.3 percent of the state total. In 1997 the TPI of Greene was \$226,828* and ranked 80th in the state.	
Iowa	7.2 %	4.3 %		
U.S.	6.0 %	5.4 %	<sup>*</sup> <i>Note:</i> Total personal income estimates are in thousands of dollars, not adjusted for inflation.	
AAGR: average annual growth rate				

## COMPONENTS OF TOTAL PERSONAL INCOME

Total personal income includes net earnings by place of residence; dividends, interest, and rent; and personal current transfer receipts received by the residents of Greene.



2006-2007 percent change				
	Greene Iowa U.S.			
Net earnings	18.9 % 7.3 % 5.0 %			
Dividends, interest, and rent	10.3 % 9.5 % 9.2 %			
Personal current transfer receipts	3.3 % 4.8 % 6.9 %			

1997-2007 average annual growth rate					
	Greene Iowa U.S.				
Net earnings	4.1 % 4.7 % 5.4 %				
Dividends, interest, and rent	0.8 % 2.0 % 4.5 %				
Personal current transfer receipts	4.5 % 5.5 % 6.1 %				