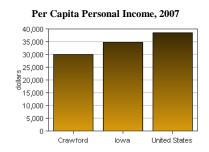


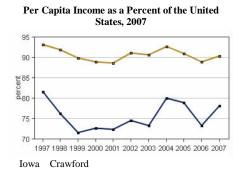
Crawford, Iowa

Crawford is one of 99 counties in Iowa. It is not part of a Metropolitan Area. Its 2007 population of 16,516 ranked 45th in the state.

PER CAPITA PERSONAL INCOME

In 2007 Crawford had a per capita personal income (PCPI) of \$30,185. This PCPI ranked 76th in the state and was 86 percent of the state average, \$34,916, and 78 percent of the national average, \$38,615. The 2007 PCPI reflected an increase of 11.9 percent from 2006. The 2006-2007 state change was 6.6 percent and the national change was 4.9 percent. In 1997 the PCPI of Crawford was \$20,672 and ranked 84th in the state. The 1997-2007 average annual growth rate of PCPI was 3.9 percent. The average annual growth rate for the state was 4.0 percent and for the nation was 4.3 percent.





TOTAL PERSONAL INCOME

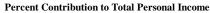
2006-07	percent change 1997-2	007 AAGR	
Crawford	12.1 %	3.6 %	
Iowa	7.2 %	4.3 %	
U.S.	6.0 %	5.4 %	
AAGR: average annual growth rate			

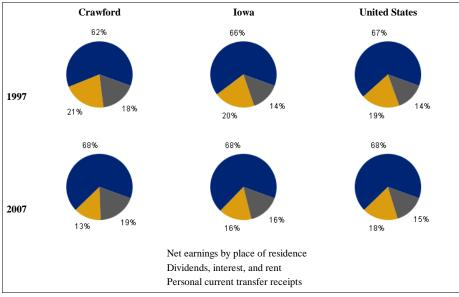
In 2007 Crawford had a total personal income (TPI) of \$498,538*. This TPI ranked 52nd in the state and accounted for 0.5 percent of the state total. In 1997 the TPI of Crawford was \$348,609* and ranked 54th in the state.

*Note: Total personal income estimates are in thousands of dollars, not adjusted for inflation.

COMPONENTS OF TOTAL PERSONAL INCOME

Total personal income includes net earnings by place of residence; dividends, interest, and rent; and personal current transfer receipts received by the residents of Crawford.





2006-2007 percent change		
	Crawford Iowa	U.S.
Net earnings	16.3 % 7.3 %	5.0 %
Dividends, interest, and rent	5.9 % 9.5 %	9.2 %
Personal current transfer receipts	2.9 % 4.8 %	6.9 %

	1997-2007 average annual growth rate		
l		Crawford Iowa U.S.	
l	Net earnings	4.7 % 4.7 % 5.4 %	
l	Dividends, interest, and rent	- 0.9 % 2.0 % 4.5 %	
l	Personal current transfer receipts	4.3 % 5.5 % 6.1 %	

1 of 1 1/19/2010 3:14 PM