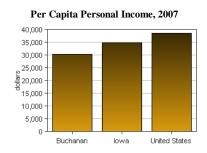


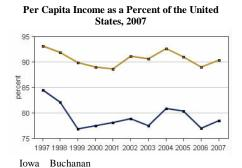
Buchanan, Iowa

Buchanan is one of 99 counties in Iowa. It is not part of a Metropolitan Area. Its 2007 population of 20,903 ranked 30th in the state.

PER CAPITA PERSONAL INCOME

In 2007 Buchanan had a per capita personal income (PCPI) of \$30,355. This PCPI ranked 73rd in the state and was 87 percent of the state average, \$34,916, and 79 percent of the national average, \$38,615. The 2007 PCPI reflected an increase of 7.0 percent from 2006. The 2006-2007 state change was 6.6 percent and the national change was 4.9 percent. In 1997 the PCPI of Buchanan was \$21,396 and ranked 76th in the state. The 1997-2007 average annual growth rate of PCPI was 3.6 percent. The average annual growth rate for the state was 4.0 percent and for the nation was 4.3 percent.





TOTAL PERSONAL INCOME

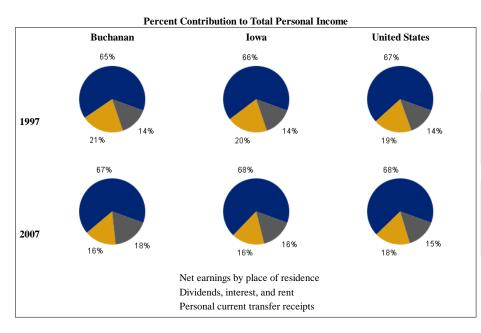
2006-	07 percent change 1997-20	007 AAGR	
Buchanan	7.3 %	3.5 %	
Iowa	7.2 %	4.3 %	
U.S.	6.0 %	5.4 %	
AAGR: average annual growth rate			

In 2007 Buchanan had a total personal income (TPI) of \$634,508*. This TPI ranked 33rd in the state and accounted for 0.6 percent of the state total. In 1997 the TPI of Buchanan was \$451,107* and ranked 32nd in the state.

Note: Total personal income estimates are in thousands of dollars, not adjusted for inflation.

COMPONENTS OF TOTAL PERSONAL INCOME

Total personal income includes net earnings by place of residence; dividends, interest, and rent; and personal current transfer receipts received by the residents of Buchanan.



2006-2007 percent change				
	Buchanan Iowa	U.S.		
Net earnings	8.0 % 7.3 %	5.0 %		
Dividends, interest, and rent	8.0 % 9.5 %	9.2 %		
Personal current transfer receipts	4.3 % 4.8 %	6.9 %		

1997-2007 average annual growth rate				
	Buchanan Iowa U.S.			
Net earnings	3.8 % 4.7 % 5.4 %			
Dividends, interest, and rent	0.6 % 2.0 % 4.5 %			
Personal current transfer receipts	5.7 % 5.5 % 6.1 %			

1 of 1 1/19/2010 3:07 PM