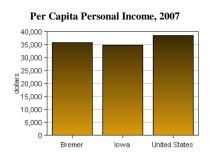


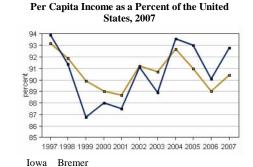
Bremer, Iowa

Bremer is one of 99 counties in Iowa. It is part of the Waterloo-Cedar Falls, IA (MSA). Its 2007 population of 23,723 ranked 26th in the state.

PER CAPITA PERSONAL INCOME

In 2007 Bremer had a per capita personal income (PCPI) of \$35,830. This PCPI ranked 11th in the state and was 103 percent of the state average, \$34,916, and 93 percent of the national average, \$38,615. The 2007 PCPI reflected an increase of 8.0 percent from 2006. The 2006-2007 state change was 6.6 percent and the national change was 4.9 percent. In 1997 the PCPI of Bremer was \$23,797 and ranked 23rd in the state. The 1997-2007 average annual growth rate of PCPI was 4.2 percent. The average annual growth rate for the state was 4.0 percent and for the nation was 4.3 percent.



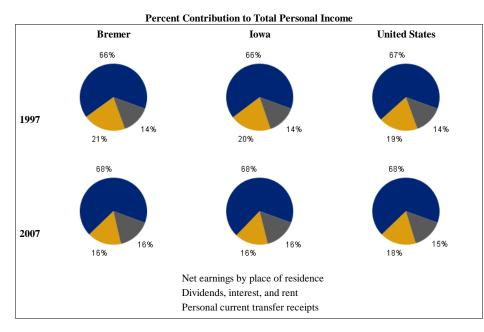


TOTAL PERSONAL INCOME

	2006-07 percent change 1997-2007	AAGR		
Bremen	8.7 %	4.4 %	In 2007 Bremer had a total personal income (TPI) of \$850,005*. This TPI ranked 26th in the state and accounted for 0.8 percent of the state total. In 1997 the TPI of Bremer was \$554,269* and ranked 26th in the state.	
Iowa	7.2 %	4.3 %	0.8 percent of the state total. In 1997 the TPI of Bremer was \$554,269* and ranked 26th in the state.	
U.S.	6.0 %	5.4 %	* <i>Note:</i> Total personal income estimates are in thousands of dollars, not adjusted for inflation.	
AAGR: average annual growth rate			Note: Total personal meone estimates are in thousands of donars, not adjusted for inflation.	

COMPONENTS OF TOTAL PERSONAL INCOME

Total personal income includes net earnings by place of residence; dividends, interest, and rent; and personal current transfer receipts received by the residents of Bremer.



2006-2007 percent change				
	Bremer Iowa	u.S.		
Net earnings	9.8 % 7.3 %	6 5.0 %		
Dividends, interest, and rent	9.0 % 9.5 %	6 9.2 %		
Personal current transfer receipts	3.7 % 4.8 %	6.9 %		

1997-2007 average annual growth rate				
	Bremer Iowa U.S.			
Net earnings	4.7 % 4.7 % 5.4 %			
Dividends, interest, and rent	2.0 % 2.0 % 4.5 %			
Personal current transfer receipts	5.8 % 5.5 % 6.1 %			